SLF

ALUMINIUM ADJUSTABLE SLOT DIFFUSER WITH FLANGE, WITH FILTER ACCESS DOOR



VARIANTS


SLF, SLF_P

The adjustable slot diffuser type SLF is suitable for filtration of exhaust air. Each slot is individually adjustable and is equipped with 2 specially designed discrete deflectors. Available in several lengths and in a panel version for modular system ceilings. Easy access to the plenum via magnetic door to replace filters.

Sleek design with discrete aluminium deflectors (Slot width 25mm)

With easy access door to the plenum to replace filters

ACCESSORIES



SPF



TECHNICAL INFORMATION

APLLICATION	Airflow direction	Lateral, axial, adjustable				
	Airflow type	Linear, exhaust				
CONSTRUCTION	Shape	Lineair				
	Min. Length	300mm				
	Max. length	1500mm				
	Available steps in length	1mm				
	Number of slots	2,3,4,5,6				
	Flange size	14mm				
	Slot width	25mm				
	Installation depth	34mm				
	Panel width (SLF_P)	Standard 300mm				
MATÉRIEL	Standard material	Extruded aluminium				
	Standard finishing	Powder coating RAL9010				
	Product finishing options	Powder coating RAL				
	Deflectors	Powder coated extruded aluminium				
	Deflector fixation piece	РОМ				
	Panel	Powder coated steel sheet metal				
MATERIAL	Mounting options	Fixed mounting on SPF plenum box				
PLENUM	Material	Galvanised (275g/m²) steel sheet, PP/TPE spigot				
	Optional insulation	Melamine 6mm				
	Spigot	Class D spigot with double lip seal				
	Mounting options	Mounting eyes (Ø7mm) standard, mounting brackets available upon request				

QUICK SELECTION

Exhaust (Qv [m³/h]	L [mm]					
	L _w	600	1000	1500			
SLF-2	25 dB(A)	188	290	404			
SLF-2	35 dB(A)	264	408	568			
SLF-3	25 dB(A)	281	433	605			
	35 dB(A)	394	608	848			
SLF-4	25 dB(A)	318	489	680			
SLF-4	35 dB(A)	454	697	970			
SLF-5	25 dB(A)	373	565	775			
	35 dB(A)	566	858	1177			
SLF-6	25 dB(A)	405	609	829			
JLF-0	35 dB(A)	636	957	1303			

EFFECTIVE AIR DISCHARGE AREA

Exhaust A _f [m²/m]	SLF-2	SLF-3	SLF-4	SLF-5	SLF-6
	0.0323	0.0484	0.0646	0.0807	0.0968

PRODUCT KEY

SLOT DIFFUSER SLF WITH	ACCESS DOOR
S L F 1	2 - F 1 2 0 0 0 0 0 0
	Slot length L (mm): Panel size (mm): From 300 to 1500mm, per From 350 to 2055, per 1mm 1mm F: Coated -: Standard P: Panel with 4 raised edges of 10 mm Z: Panel with 2 sides fine line 5/8 on the short side and 2 raised edges of 10 mm on the long side Q: Square panel with 4 raised edges of 10 mm Y: Square panel with 4 sides fine line 5/8 2: 2 slots 3: 3 slots 4: 4 slots 5: 5 slots 6: 6 slots 0: Without deflectors, without spacers 1: Black deflectors RAL9005 MATT, black spacers
	 2: White deflectors RAL9010, white spacers 3: White deflectors RAL9016 MATT, white spacers 4: White deflectors RAL9003 MATT, white spacers 5: Deflectors painted in color by choice, black spacers
	6: Deflectors painted in color by choice, white spacers

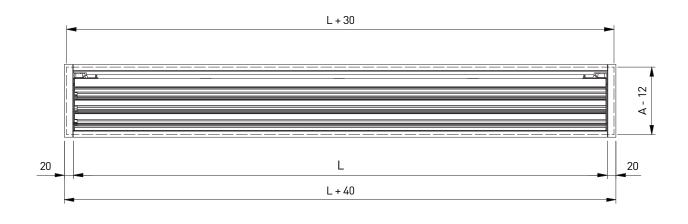
S P F O	2 -	S -		0 0	1	6	0	1	2	0	0
	-: Star	-: Nor G: Ins H: Ha S: Side conner	n insulate ulated pl lf insulat	0: Witho 1: With r	, 100, 125 ol Slot leng 1 di ut mount nounting er	iameter (1 5, 160, 200 r 315 gth <=160 ameter ing straps), 250, 10:	S From	lot lengt 300 to	h L (mm 1500mm nm): , per
	2: 2 slots 3: 3 slots 4: 4 slots 5: 5 slots	liana									

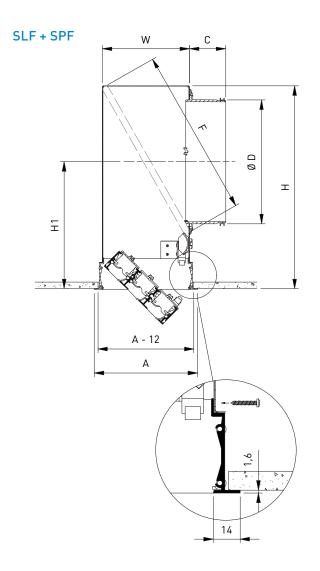
GRADA 02-11-2020 | 2/7

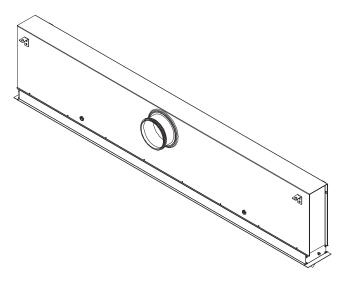
PRODUCT KEY

SLOT DIFFUSER SLF WIT			(MOUN	NTED)												
S L F	1 2	: F		F :	S	-	-	0	1	2	0	0	1	2	5	0
									From	ot lengt 300 to 1n mounting	1500mr nm ing stra	n, per		Panel si 350 to 2		
							- : Wit	hout d	lampe	٢						
						G: Ins	insulat ulated p f insula	lenum	٦							
					S: Sic	le conne	ction									
				F: Coa	ated											
			Z: Par Q: Squ	nel with nel with uare pai	2 sides nel with	ed edges 5 fine line 1 4 raise 1 4 sides	e 5/8 on d edges	the sh of 10		de and	2 raisec	l edges	of 10 m	m on th	e long s	de
		2: 2 slo 3: 3 slo 4: 4 slo 5: 5 slo 6: 6 slo	ots ots													
	2: Whit 3: Whit 4: Whit 5: Defle	k defleo e defleo e defleo e defleo ectors p	ctors RA ctors RA ctors RA ctors RA ctors RA	AL9005 AL9010, AL9016 AL9003 in color	MATT, white MATT, MATT, by cho	ers black sp spacers white sp white sp ice, blac ice, whit	acers acers k space									

CEILING OPENING: L+30 x A-12







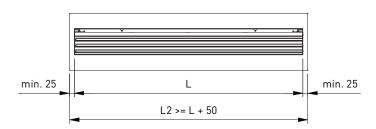
DIMENSIONS

	Number of slots - SLF + SPF									
	2	3	4	5	6					
Α	121	164	207	252	295					
С	58	58	58	78	78					
ØD	158	198	198	248	248					
F	208	272	296	363	390					
н	281	321	321	371	371					
H1	181	201	201	226	226					
W	94	137	180	225	268					

All dimensions in mm L<= 1600: 1 diameter

PANEL VERSION

SLF_P



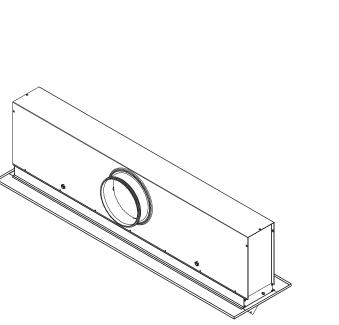
SLF_P + SPF

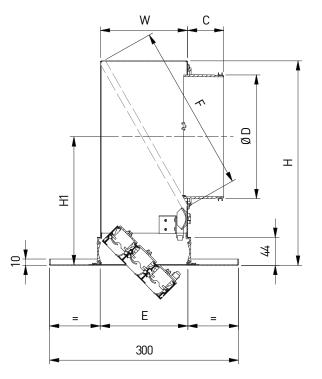
DIMENSIONS

	Num	Number of slots - SLF_P/_Q/_Z/_Y + SPF									
	2	3	4	5	6						
С	58	58	58	78	78						
ØD	158	198	198	248	248						
E	93	136	179	223	267						
F	208	272	296	363	390						
Н	281	321	321	371	371						
H1	181	201	201	226	226						
W	94	137	180	225	268						

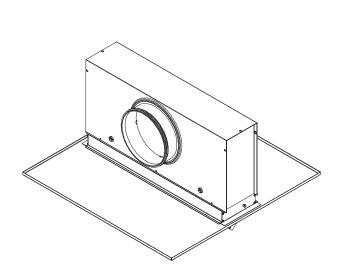
All dimensions in mm

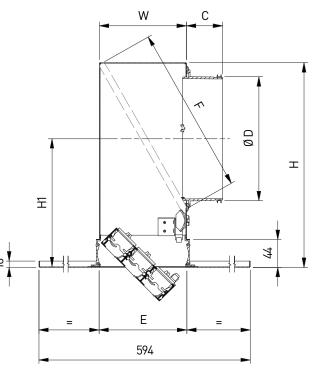
L<= 1600: 1 diameter





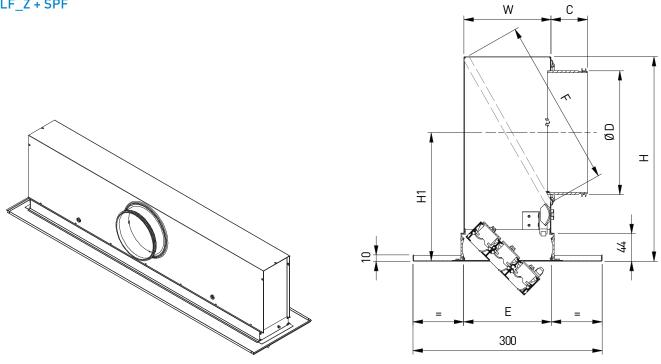
SLF_Q + SPF

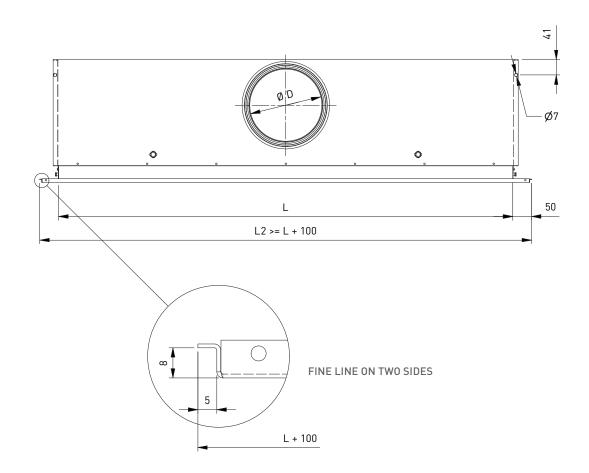




PANEL VERSION WITH FINE LINE

SLF_Z + SPF





GRADA 02-11-2020 | 6/7

SLF_Y + SPF

